

VISIONARY ARCHITECTS LTD



Feasibility Studies • Quality Design Plans • Planning Law • Specifications Construction Drawings • Tender • Contract Administration









methodically designed buildings project managed from inception to completion

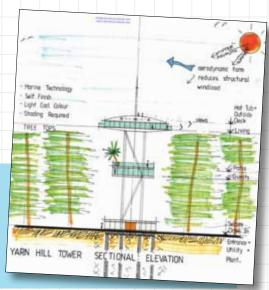
www.visionaryarchitects.com 07710 521 356 info@visionaryarchitects.com

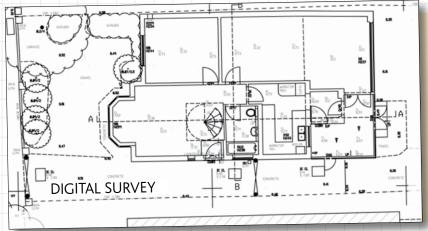
FULL or PART SERVICE

RIBA Outline Plan of Work, Visionary Architects Ltd. Divided into 12 Milestone Stages.

APPRAISAL

Identification of the client's requirements and of possible constraints on development. Preparation of studies to enable the Client to decide whether to proceed and to select the probable procurement method.





STRATEGIC BRIEFING

Preparation of strategic brief confirming key requirements and constraints. Identification of procedures, organisational structure and range of consultants and others to be engaged for the project. Digital Surveyor appointed by the Client for existing digital survey of construction site and / or existing buildings.

OUTLINE PROPOSALS

Commence development of strategic brief into full project brief.

Preparation of outline proposals and estimate of cost by Quantity Surveyor.

Review of procurement route.

DETAILED PROPOSALS

Complete development of the project brief and preparation of detailed proposals. Application for full development control approval.

Structural Engineer Appointed by Client.

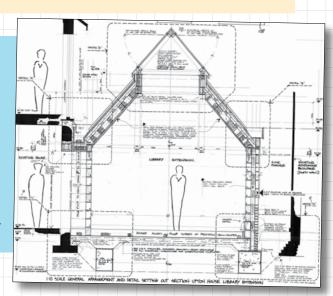
Planning Application



FINAL PROPOSALS

Preparation of final proposals for the project sufficient for coordination of all components and elements of the project.

Design Freeze Internally



PRODUCTION INFORMATION

F1 Preparation of production information in sufficient detail to enable a tender or tenders to be obtained.

F2 Preparation of further production information required under the building contract.





VISIONARY ARCHITECTS LTD

SAMPLE WORKS TENDER AND
CONTRACT SPECIFICATION OF WORKS

A33 QUALITY STANDARDS/CONTROL MATERIALS WORK GENERALLY

110 GOOD PRACTICE: Where and to the extent that materials..

GENERAL QUALITY OF PRODUCTS:

Products to be new

180 BS 8000: BASIC WORKMANSHIP: Where compliance with BS 8000 is...

321 SETTING OUT: Check the levels and dimensions...

340 APPEARANCE AND FIT:

Arrange the setting out, erection, juxtaposition of components and application of finishes...

510 SUPERVISION: In addition to the constant management and supervision of the works...

MEASURES TO ESTABLISH ACCEPTABILITY: Wherever inspection or testing shows that the work, materials or goods are not in accordance with the Contract...

QUALITY CONTROL: Establish and maintain procedures

TENDER DOCUMENTATION

Preparation and collation of tender documentation in sufficient detail to enable a tender or tenders to be obtained for the construction of the project.

TENDER ACTION

Identification and evaluation of potential contractors and/or specialists for the construction of the project. Obtaining and appraising tenders and submission of recommendations to the Client.

MOBILISATION

Letting the building contract, appointing the contractor. Issuing of production information to the contractor. **Appoint The Building Contractor** Arranging site handover to the contractor.

CONSTRUCTION TO PRACTICAL COMPLETION

Administration of the building contract up to and including practical completion. Provision to the contractor of further information as and when reasonably required.

AFTER PRACTICAL **COMPLETION**

Administration of the building contract after practical completion. Making final inspections and settling the final account.



Contractor: XXXXXXXX

Architects Instruction 02 (Sample)

Job Ref: XXXXXXXX Date:
Employer: XXXXXXXX Address 22nd March 2005 sheet 1 of 3 page Address XXXXXXXX Address: XXXXXXXX

Contractor: XXXXXXXXX Address: XXXXXXXXX Struated: XXXXXXXX Struated: XXXXXXXX Under the terms of the Contract dated 26th January 2005, we issue the following instructions. Where applicable, the contract sum will be adjusted in accordance with the terms of the relevant conditions. 85 8000 Code of Practice for Workmanship applies to all works.

Description

CONSTRUCTION ISSUE OF ENGINEER'S DRAWING AND SPECIFICATIONS DOCUMENT STABILITY FRAME ON REAR ELEVATION

The attached contract drawing + specification is expedite this item next week to enable the roof

MANUFACTURER FABRICATION DRAWINGS OF ROOFLIGHTS AND REAR DOOR & WINDOW. ROOFLIGHTS AND REAR DOOR & WINDOW
Please note there are approx 7.5 weeks left to
completion and fabrication times for these elen
have not been confirmed. Please issue fabrication
drawings immediately. The finishing of the roof
and interior is now on a critical path in contract
evergramme larges.

programme terms Costs to be agreed with Quantity Surveyors

Signed
Visionary Architects Ltd Original to: *Contractor – xxxx Structural Engineer – xxxx Quantity Surveyor – xxxx

VISIONARY ARCHITECTS LTD INTERIM CERTIFICATE 08 Certificate no: 08 Job Ref: XXXXXXXX aluation Date: 20th July 2005 sue Date: 27th July 2005 Employer: XXXXXXXX Works: XXXXXXXX Contractor: Works: XXXXXXXX
Under the terms of the Contract dated 26th January 2005;
We certify that the following interim payment is due from the Em
to the Contractor,
Gross valuation of the Works
SNR Retention which may be retained by the Employer
Nest-Schalarion.

£58,526.92 Previously issued up to and including Certificates
Previously issued up to and including Certificate no: 7
Less Total Direct Payments
Sub Total £55,600.57n

£20,062.39

£3,710.00

(All the above amounts exclude VAT)

VAT added to this amount at 17.5%;
And that; Four Thousand Three Hundred and Fifty Nine Pc and Twenty Five Pence

4.35s is the balance due to the Contractor from the Employer which, subject to any deductions authorised by the Contract conditions, shall be a debt payable from to the other as from the fourteenth day after the issue date of this Certificate is not for and shall not be taken as showing that any work or materials or goods or

Workmanship is or are accepted as conforming to description or being in acc with the Contract. DISTRIBUTION

Certificate (Original) Certificate (Job File Copy)



